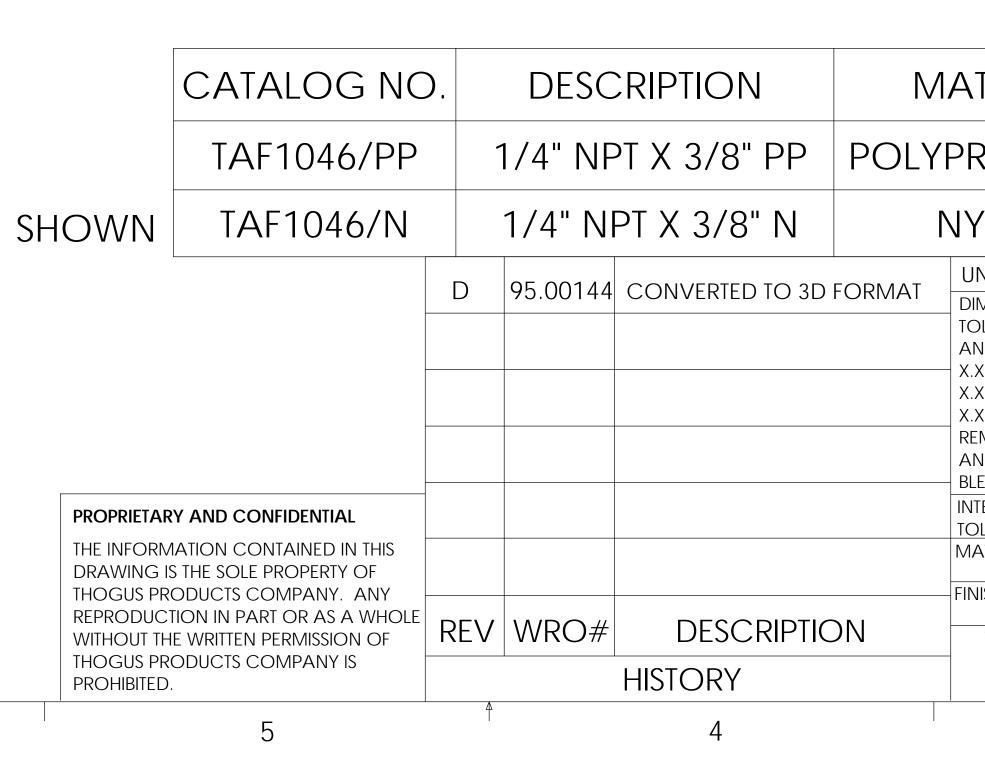
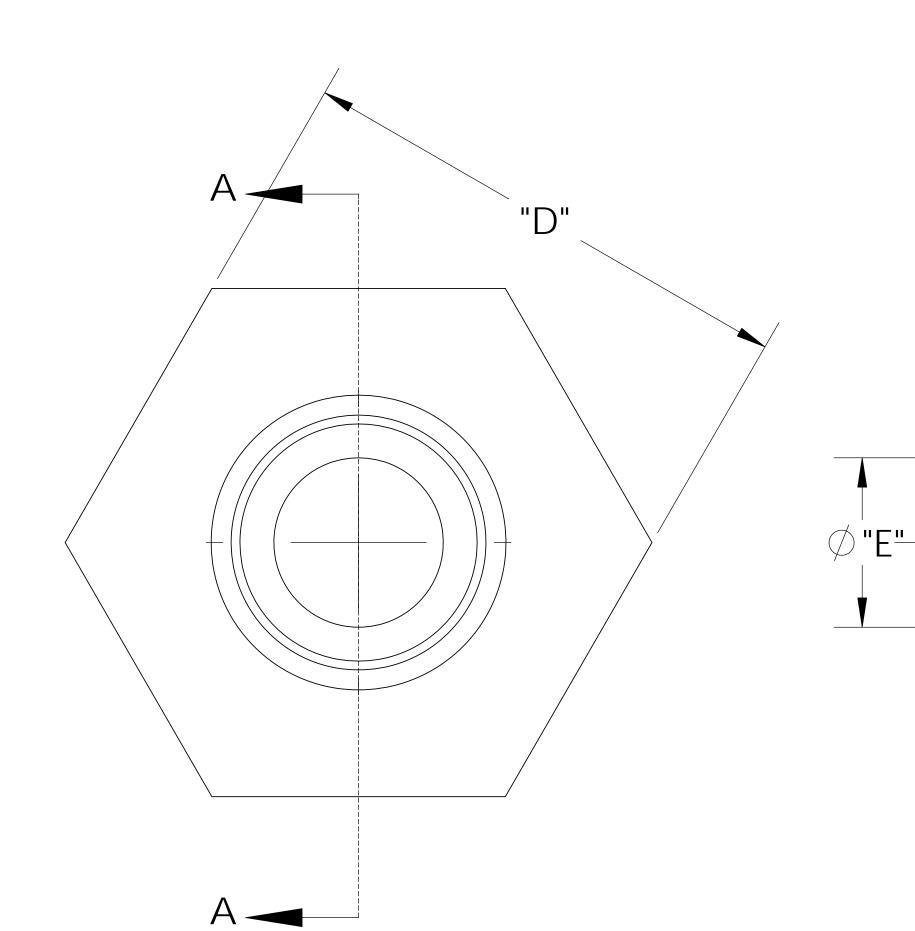


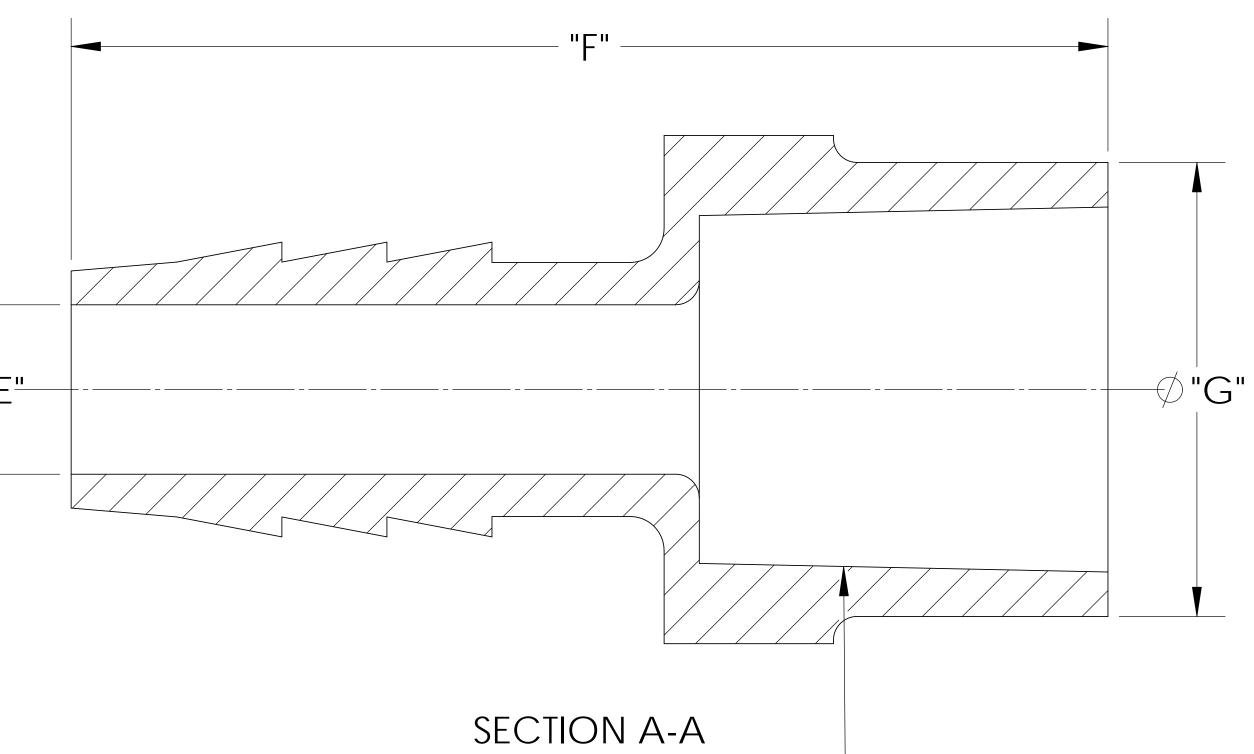
8





UNCONTROLLED DOCUMENT IF PRINTED; CONTROLLED DOCUMENT LOCATED IN IQMS DOCUMENT CONTROL





## -FEMALE 1/4"-18 NPT

ATERIAL	DIM "A"		DIM "B"		DIM "C"		DIM	l "D"	DIM "E"	DIM	"F"	DIM	
PROPYLENE	.65	0	.370	C	.430		.7	'4	.245	1.5	1	.6	
IYLON	.655		.375			.435	.7	'5	.250	1.5	3	.6	
UNLESS OTHERWISE S		NAME		DATE									
DIMENSIONS ARE IN INCHES TOLERANCES:		DRAW	DRAWN		M	05/24/11	Tho						
ANGULAR: ±0.5°	CHECKED		KD		05/24/2011	You think it, we can make it							
X.X = ± 0.1 X.XX = ± 0.05 X.XXX = ± 0.015 REMOVE ALL SHARP EDGES		CHECKED			<u> </u>	03/24/2011			PIN OAK, AVON LAKE, OH 440				
		ENG APPR.		JN	1	05/25/2011		55470 F				+401Z	
		MFG APPR.		MI	_	05/25/2011	TITLE:	/ / "			VC	2/Q"	
AND BURRS BLEND ALL RADII TO 0.01IN		0.A.	Q.A.		٧/	05/25/2011		1/4" NPT FEMALE X 3					
INTERPRET GEOMETRIC	Q.A. NJW 05/25/2017 COMMENTS:					BARB ADAPTER							
TOLERANCING PER: ANSI Y 14.5 1994 MATERIAL:													
PP, N	SIZE						DVVG	G. NO.					
FINISH: NA	<b>B</b> TAF1046												
THIRD ANGLE PROJECTION:		-											
	DO NOT SCALE DRAWING				SCA	LE: 3:1	MASS:	SHEET					
2	<u>с</u>					1							

